The easy compost fix-it guide As composting is a natural process, it doesn't take much to work out the problem. Some solutions are listed below.



Smelly compost?

If it gets too wet or if there is not enough air in the heap your compost can smell. A common cause is having too much food and not enough dry ingredients in your compost.

Fix it

- Fork in dry leaves or garden mulch.
- Add garden lime, dolomite or woodfire ash to the heap to reduce acidity.
- Turn the compost to add air.

Combine nitrogen-rich ingredients with sawdust or shredded newspaper before adding to the heap.

Give your compost heap a 'floor' of planks to ensure good drainage.

Unwelcome visitors?

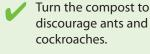
Ants, cockroaches, mice or rats can sometimes make your compost their home.

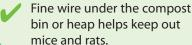


Fix it

Always cover food with a layer of garden vegetation or soil - then cover heap with underfelt,

hessian or polythene plastic sheet.





Avoid placing dairy products, meat and seafood in the compost.



Compost slow to mature?

A slow composting system can mean that the compost is not hot enough, or there may not be enough air or water.

Fix it

- Add nitrogen-rich material, such as kitchen scraps or green garden vegetation.
- Turn the heap and add water.
- Cover the compost with insulating material in winter if it gets too cold.



Compost bins and worm farms are available from some local councils.

For more information visit

environment.nsw.gov.au livingthing.net.au

Contact

Environment Line 131 555

Published by

Office of Environment and Heritage **Department of Premier and Cabinet** 59-61 Goulburn Street, Sydney Phone: (02) 9995 5000 (switchboard) Fax: (02) 9995 5999

TTY: (02) 9211 4723

Email: info@environment.nsw.gov.au

OEH 2011/0742 ISBN 978 1 74232 229 2 September 2011



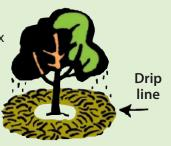
our environment it's a (iving thing)



How to use compost

Use compost as:

- seed-raising mix
- fertiliser
- mulch (apply up to twice a year on natives).



What you can compost

Fruit and vegetable peelings, newspapers, grass clippings, weeds, tea leaves, coffee grounds, egg shells, old potting mix, dead flowers, human and animal hair.

Hint Avoid placing meat or dairy products in your compost until you are confident and experienced in making compost.



4 easy steps to great compost

1 Choose the site

Look for a site with good drainage and summer shade.



2 Compost ingredients

You will need:

- nitrogen rich kitchen scraps such as fruit and vegetable peelings and green garden vegetation such as fresh grass clippings, green leaves, weeds and manure
- carbon-rich brown garden vegetation such as dry leaves, woody twigs, paper and straw
- some water
- some soil or completed compost to introduce composting micro-organisms.





Hints

Use the lawn mower to chop up coarse garden prunings.

Keep a bucket with a well-sealed lid in the kitchen to collect food scraps.

3 Layering

To build compost, start with a thick layer (15cm) of twigs or coarse mulch at the base for drainage. Then follow the A,B,C steps and repeat to build a heap layer upon layer.

- A. Thin layer of kitchen scraps and green garden vegetation
- Cover with a layer of brown garden vegetation covering all kitchen scraps
- C. Moisten well

Repeat A,B,C.



r finished compost on top of food scraps will make a richer compost and help reduce odours.

4 Maintaining your compost

Add air to the compost so it doesn't smell by turning it with a garden fork weekly or by placing garden stakes or pipes through the heap to allow air in.

Hint Cover your heap so that it is just moist, not wet. If it is wet or saturated mix more dry brown material through it and turn.

Compost problems? Turn over for the Easy Compost Fix-it Guide

Why compost?

Compost is natural and inexpensive and is good for the environment. By turning food scraps and garden vegetation into compost you can:

- improve soil quality and garden vitality
- conserve water

- recycle valuable nutrients and reduce the use of artificial fertilisers
- prevent greenhouse gas emissions and landfill impacts from wasted food and garden vegetation.

Pid you know?

- About half of what we throw into the garbage bin is food and garden waste.
- These materials can be used to make compost to benefit your garden.

