

Consultation report Waverley Park Play Space 2022

220

Y

2

....

THE

000

2.

1

* C

RA

No.

Waverley Council acknowledges the Bidjigal and Gadigal people, who traditionally occupied the Sydney Coast and we acknowledge all Aboriginal and Torres Strait Islander Elders both past and present.

Contents

Executive summary	2
Background	3
Engagement methodology, objectives and data overview	3
Survey	5
Written submissions	6
Stakeholder meetings	6
Bondi Heights Precinct meeting	6
Charing Cross Precinct Meeting	8
Online workshop	10
Next steps	11
Appendix A – letter and distribution map	12
Appendix B – social media posts	13
Appendix C – enews	14
Appendix F – posters	15

Executive summary

This report summaries the second round of community consultation for the Waverley Park play space upgrade. It was open between 5 August to 4 September 2022.

The first engagement was carried out as part of the Waverley Park Plan of Management at the end of 2021. The feedback gathered from stage 1, advised Council on the types of play experiences people preferred and the community's appetite to expand the footprint of the paly space, restore the Rocket, provide a parallel Launch Tower and to include intergenerational play and fitness activities. From this, a concept design was developed.

Council officers used a range of methods to maximise opportunities for community participation. Among the normal communications tactics, key stakeholders were contacted directly to provide feedback and overall, there were around 2073 engagements with the process.

There were 82 responses to the survey, five face to face opportunities (including three online) and six people who emailed their written submission.

Overall, there was resounding support for the design presented by Council and, from the community feedback, it is recommended to continue to the next stage of the process.

Background

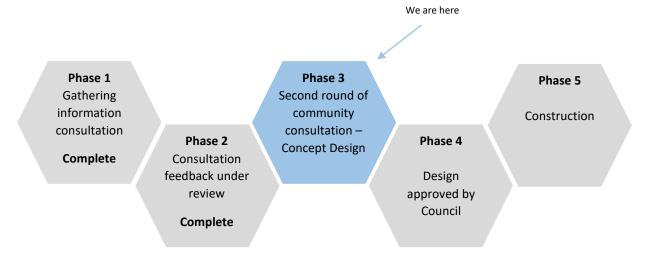
The Waverley Park Play Space needs to be upgraded and Waverley Council received a grant from the NSW Government's Public Spaces Legacy Program for \$1.4million allocated to fund Stage 1 to be built in 2023.

This was the second round of community consultation on the play space. The first, was part of the Waverley Park Plan of Management at the end of 2021. This initial feedback was used to guide the development of the new play space concept design.

The concept design shown to the community in second round of consultation included a:

- New Rocketship and launch control play tower
- Accessible and inclusive play options throughout the entire concept design
- Active play areas (swings, spinners and see-saw)
- Toddler play area (combination play unit, rockers, picnic setting and seating)
- Nature/adventure and sensory play areas (rope climbing, balancing, water play and musical equipment)
- Two embankment slides (one large and one accessible)
- Accessible picnic area with tables, BBQ and bubbler
- Accessible intergenerational fitness area (aimed at senior's health and wellbeing)
- The play space upgrade restores the historical footprint of the original playground and enhances the existing open space for our all to enjoy.

The play space will be upgraded to a district level play space catering to all visitors as identified in Waverley Council's Play Space Strategy, Inclusive Play Space Study and Waverley Plan of Management.



Engagement methodology, objectives and data overview

In this consultation, the concept design included the change to size, age range (toddlers to early teens) and the types of play including accessible and inclusive experiences.

The space reflected community feedback and expanded the equipment under the trees for nature and wild play and an adventure climbing area for older kids.

This consultation was 5 August to 4 September 2022. The objectives were:

• To gauge whether the design reflects the community's feedback from the first consultation

• Work with the community to refine the specific play areas to suit

The engagement methodology used for this second phase consultation aligned with IAP2 spectrum for public participation.

A range of methods were used to maximise opportunities for community participation. Key stakeholders were contacted by Council officers to participate. They included previous participants, precincts, industry experts and over 10,000 residents. Overall, there were around 2073 people who engaged with the process. The tactics used and their results are detailed in the table.

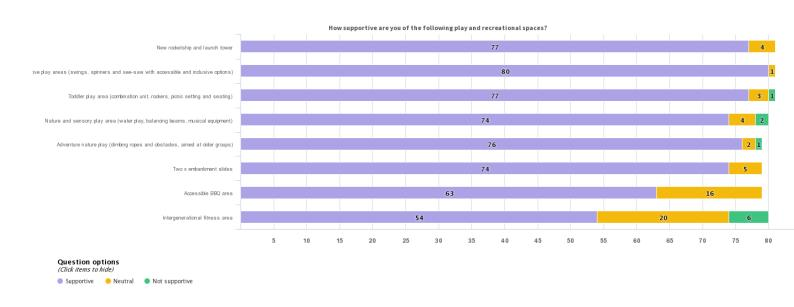
Method	Overview	Date	Response
Have Your Say website	Council's Have Your Say Waverley website had a dedicated page for this project:	5 Aug to 4 Sept	1.2k visitors to the page
Letter	800m radius - dropped to 10,000 residents (appendix a)	w/c 5 Aug	117 scans of QR code
Media release	Distributed at the beginning of the project	w/c 5 Aug	
Social media posts (Facebook)	Post 1: Launch of consultation Post 2: Explaining the reproduction of the rocket (appendix b)	12 August 15 August	8654 total reach 207 total engagements
Social media posts (Instagram)	Post 1: Launch of consultation Post 2: Explaining the reproduction of the rocket (appendix b)	11 August 17 August	3975 total reach 220 likes 20 comments
Online info session	There were two people who attended the online info session. They spoke with Council officers of 1hr 15 min.	17 August	2 people attended
Have Your Say Days	There were two have your say days held on site at Waverley Park	13 August 21 August	40+ people spoke to 23 surveys completed
Waverley Weekly enewsletter	Explained the project and directed people to the HYS page (appendix c)	11 August	243 clicks
Engagement enewsletter	 Broad enews sent to 7306 people (appendix c) specific enews sent to previous particpants of Waverley PoM 	16 August 10 August	59.8% opened the enews 348 clicks
Posters	Posters were installed around the park with QR codes to the HYS site.	w/c 5 August	24 QR code scans

Survey

There were 82 people who participated in the survey on Have Your Say. Of the participants, the goal of the survey was to find out:

- Support for the specific play and recreational spaces
- General support for the space as a whole
- Support for recreating the rocket
- If there was anything else they wanted to add.

All the proposed play and recreational spaces had over 88% support with active play receiving the most support (96%). The two with the least support were the accessible BBQ area with 75% and the intergenerational fitness area with 65% support, 24% neutral and 7% not supportive.



75% said they were supportive of the design, 25% they were supportive but wanted a few changes including:

- A skatepark (3 people)
- Outdoor tennis table (2 people)
- Flying fox (2 people)
- Improve the cricket nets (2 people)

92% were supportive of recreating the Rocketship. 51 participants took the opportunity to add any further comment. Nine people commented they really liked the design and three wanted a skatepark.

Written submissions

Six people submitted submissions via email. Of the submissions five were supportive of the design and one was neutral.

There main points were:

Торіс	Question /comment (number of respondents)	Council Response
Support the concept Design	Like the design (5)	Noted No changes required to design
Intergernational Connection to place	Family has a historical connection to the playground over several generations and supports the upgrade (1)	Noted No changes required to design
Tree protection	Wanted to make sure the trees were maintained (1)	Works around trees will be supervised by Arborist as part of the construction works. No changes required to design
Variety of play experiences	Likes the variety of spaces indicated in the proposal (1)	Noted No changes required to design
Café	Wants to have the café reopended (1)	Separate EOI process to this project. No changes required to design
Play Equipment Ideas	Climbing nets An enclosed slide	 These elements have been considered in the design: Climbing style net access is provide in the Launch Tower to access the top deck More climbing nets and climbing equipment will be part of the adventure play / nature play area. The Launch Tower main slide is a fully enclosed slide.

Stakeholder meetings

Bondi Heights Precinct meeting

7pm 1 August

Торіс	Question /comment	Council Response
Accessibility	Great to see an inclusive play space, as opposed to Barrcluff	Noted No changes required to design
Construction	How are you going to manage the movement of heavy vehicles through the park	Works will need to be contained within the fenced work area and larger vehicles are likely to access the site via park entrance on the corner of Birrell St and Parks Drive. Contractors will be responsible for safe movement of construction vehicles through the park escorting vehicles into the site with traffic controllers. The remainder of the park will remain open for public use and

		access particularly the shared path will remain
		open.
		No changes required to design.
		Noted to form part of Traffic and Pedestrian
		Management Plan for the construction contract.
	When is it going to be finished	We are aiming to start construction in Feb 2023
		and be completed in the middle of the year
		assuming we get positive support from the
		community on the concept design.
	If the rocket is coming on a crane, it	Not sure of the construction methodology for the
	should be publicised. Council should	Rocket just yet. Given issues accessing the site it
	invite local schools to come and watch	may come in smaller pieces to be assembled
	the spectacle of the large crane lifting	onsite rather than one large rocket – TBC with
	the rocket into place.	fabrication and construction teams.
	Love it. Good to see the rocket being	Noted
	used (reproduction).	No changes required to design.
	Points raised about the rocket missing	The top deck needed to be removed in the new
	the top-level deck like the original and was worried if this would affect the	design to meet current playground safety
		standards as it creates an enclosed space at the
	structural stability.	top of the structure that would be difficult to
		access in the event of an emergency.
	What is happening with the old real of	No changes required to design. The rocket will have to be removed from site as
	What is happening with the old rocket	
		we can no longer get structural certification for it to stay. We looked at options to repurpose the
		rocket, however, it is in such a bad state that it
		would represent an ongoing public liability issue
		if it were to remain in the park. We are looking at
The rocket		documenting the rocket's history and salvaging
		the original 'Dick West' fabrication identification
		plate for our local history library and will include
		interpretation signage of the rocket with our new
		play space signage.
	The rocket is a heritage item	The rocket is not a listed heritage item unlike
	_	other items in the park like the war memorial.
		The whole park has a Local Landscape Heritage
		Conversation area listing, the intent of which is to
		ensure the parkland and landscape character and
		historical uses are retained which is covered in
		both the Waverley PoM 2009 and the current
		Draft PoM. The playground is already a complying
		development under the Waverley PoM 2009 and
		supports the continued historical uses of the park
	Can the old rocket be donated to the	Council was approached by Powerhouse Museum
	Powerhouse Museum	in 2018 to see if they could borrow and restore or
		have our rocket for an exhibition. However, after
		inspecting the poor condition of the rocket they
		politely withdrew their request.
	How many picnic tables will there be,	There will be three accessible picnic tables with
Dismission	at the moment there is only two?	the new accessible BBQs. Two picnic tables down
Picnic area		on the grass accessible off the footpath to
		Margaret Whitlam Centre (MWC) and we are
		proposing three picnic setting on the open grass

	Will taps be included	terrace above MWC to take advantage of the fabulous view to the coast and soak up the sun. We want to provide users with choice of where they'd like to sit and picnic. We can review the need for taps and potential
		locations, but we will be providing new accessible water bubblers in the play space and picnic area.
	Need to be mindful that alcohol is a problem at night and the residents will cop the noise	Acknowledge these issues around anti-social behaviour have been raised in the Waverley Park PoM. We have upgraded lighting down the main shared path and will be upgrading lighting as part of the play space and picnic are upgrades. There have also recently been CCTV cameras installed as part of a security upgrade in different locations around the park.
Embankment	Participant reminisced over sliding down the grass hill on cardboard when he was growing and wanted to know if we could capture more of the embankment inside the fence line to encourage more of that type of free spirited play.	Unfortunately, the embankment is within the Sate Heritage Listed curtilage of the Reservoir and it's unlikely we'd get permission from NSW Heritage for any other additional structures or fences up on the embankment due to visual impacts. Sydney Water owns the asset, and the Dam Safety Committee would reject any activities on the embankment that might cause erosion and destabilise the slope.
Café	Is the WMRC cafe opening again	A tender was issued seeking interested business to apply and that is still being assessed. However, once the playground is built it will certainly make the business more viable particularly during the slower mid-week times.
Footprint	Is this covering an area larger than the current total footprint? I am sick of Council putting hard surfaces in the park. It is becoming a sporting park and not a passive park.	The play space is expanding in size back to its original footprint and some areas are expanding under the adjoining trees. The increase in size to cater for a district level play space was consulted and adopted in Council's Play Space Strategy and Waverley PoM 2009. We checked back in with the community on the first stage of consultation that they still supported this direction and received overwhelming support. The play space will require some areas of pavement and rubber softfall to ensure the space is accessible for everyone in the community including those with mobility issues. Council is committed to improving equity of access to all our facilities.

Charing Cross Precinct Meeting

Wednesday 10 August 2022 – 14 participants

Торіс	Question / comment	Answer
Design Precident	Why not copy the playground in Queens Park on perimeter of Darly Rd	Each of our playgrounds are designed based on feedback from community consultation on their needs and suitability to the site they are installed into. Queens Park is a much smaller play space on a flat site with a limited age range targeting preschool to primary school aged children. Waverley Park play space in on a sloped site with lots of existing trees to work around and the age range much greater from toddler to pre-teen.
Rocket	Do we need the rocket?	We asked the community and they came back with 86% supportive
Consultation	How many in numbers not % participated in the survey last time?	96 people provided feedback on the survey last time
	How much bigger will it be?	We are restoring the original footprint from the 80's playground. It is a district level playground.
Footprint	Why not keep the playground small as it now?	We need to cater for an increased demand for our cohort. It aligns with our Play Space Study. We give people choice and variety across the Waverley Local Government Area. Waverley Park is suitable for this sized play space and has existing facilities such as toilets and a kiosk to support vistors who will want to stay longer at this type of facility.
District level play space	What do you mean about District level play space	It catchment is 1km (15 – 20min walk) from the play space. It caters for up to 65 people who will spend on average 1 to 2hrs at the play space. The age range is much broader catering from toddlers to pre-teens and therefore the number of play expreicnes and equipment on offer is expanded requiring more space to accommodate all the facilities. Bondi is regional, Waverley sits underneath that as a District level, there is a neighbourhood park which is smaller, then pocket park is smaller than that.
Indoor cricket facility	Is the indoor cricket facility going to be built to the south of this? Every Saturday all the fields are full, and the children's playground is fine. We don't want the closed cricket facility.	We are not building the Indoor Cricket Facility on top of MWRC anymore.
Green space	Is there an opportunity for people make their own play in a park? Does there have to be so much equipment provided to people? We will be losing our green space.	Waverley Park contains a significant proption of unprogrammed passive recreation space particularly around the hilltop areas. There is nothing preventing able bodied users from accessing and playing in these spaces. However, we also need to cater for other people's needs in our community including those who are mobility

	challenged. An inclusive play space provide a safe play environment that everyone in our
	community can access and enjoy.

Online workshop

12pm – 1pm 17 August, – two participants

Торіс	Question / comment	Answer
Intergenerational fitness station	Does the intergenerational fitness station include PTs	The intergenerational space is a very different type of exercise aimed at Seniors exercise for mental health and wellbeing, aiding in fall prevention and reghabilitation, improving strength, balance, agility, dexterity, coordination and cognitive function. Commercial activities at our outdoor fitness stations are prohibited.
Budget and staging	Three phase process will feel like it is constantly under construction. Our Council who they pay rates to haven't funded this? It is very disappointing. The play space strategy was developed 9 years ago. We have waited a long time for this park, to still have it as staged is incredibly disappointing. Make space in the budget. How do we advocate to get this done?	Council's income has reduced significantly throughout the Covid-19 pandemic and therefore we need to be financially prudent and balance our spending across all activities and services Council provides like playground upgrade works and community programs. It is a balancing act. We will aim to secure additional funding for at least stage 1 and stage 2. But stage 3 may have to be delayed. We will report funding options back to Council for consideration. Speak at council, send the link to participants.
	Materials and colours - for heat and rust issues? Doesn't want metal materials in	We use robust materials or higher quality paint coatings on the steel or use stainless steel to suite the exposure to coastal conditions. We use neutral or natural colours to complement the design.
Materials	playground. Metal on slides can burn. Barracluff materials on the slide and centennial park makes it less stressful for a parent	For slides, particularly stainless steel slides, we ensure these are either under shade and / or face south to limit exposure to the hot midday sun. In the toddler area we will look at using a plastic slide.
	Wants an environment where kids can take risks but be safe. – materials are important	The playground and equipment are designed to meet current Australian playground safety standards amd we undertake play safety audits biannually.
	Will it be in full sun?	It a balancing act to ensure appropriate solar
Shade	Will there be a shade cloth?	access to the space to have shade insummer and sun in winter. We are fortunate to have existing mature trees which already provide adequate shade over the playspace. The toddler play space in particular has been located unde the shade of a large tree. We

		also need to be mindful not to impact the views up to the heritage listed water tower.
Embankment slide	How much shorter is the embankment slide? The size of the slide is iconic	Currently 13 1/2 m long coming down to 7m, slightly longer than the one at Dickson. Would love to put in a double barrelled slide but it all comes back to cost.
	Will it have scramble rocks up to it (embankment slide)	There will be options. Steps or scramble rocks.
	Will there be fencing?	There is fencing around the entire play space
Fencing	As a parent of a child with autism, thank you for the fencing.	
	Is there anything you could do to	We will look at that options including signage,
Dogs	defer dog owners from using the	perimeter planting and our low garden fence
	nature park area	along the boundary of this space.

Next steps

All feedback received has been considered by the project team and Council officers. This report will be attached to a report presented to Councillors.

With the overwhelming support shown for all areas of the concept design it is recommended to continue to the next step for Councillor approval.

Appendix A – letter and distribution map



Our ref: A21/0103 5 August 2022

[Title Firstname Surname] [Position] [Company] [Address] [SUBURB] NSW [Post Code]

Re: Waverley Park Play Space

Waverley Council is upgrading the play space and picnic area at Waverley Park. After consulting the community on the Draft Waverley Park Plan of Management at the end of 2021, we have used the feedback to create a concept design for the play space and picnic area.

The community supported the upgrade to increase the size, age range (toddlers to early teens) and expand the types of play experiences.

The proposed concept design reflects the community's feedback by including things like restoring the historically larger footprint, moving into areas under the trees for nature, adventure and wild play, providing upgrades to the picnic area and creating an accessible and inclusive facility to cater for everyone in the community.

The concept design includes:

- New rocketship and launch control play tower
- Accessible and inclusive play options throughout the entire concept design
- Active play areas (swings, spinners and see-saw)
- Toddler play area (combination play unit, rockers, picnic setting and seating) Nature / adventure and sensory play areas (rope climbing, balancing, water play and musical equipment)
- .
- Two x embankment slides (one large and once accessible)
- . Accessible picnic area with tables, BBQ and bubbler
- Accessible intergenerational fitness area (aimed at seniors health and wellbeing) This play space achieves Waverley's vision as identified in Waverley Council's Play Space Strategy, Inclusive Play Space Study and Waverley Park Plan of Management.

How can I be involved?

Consultation with the community is fundamental to the success of the upgrade, and we want to hear your feedback on the concept design to make sure we get it right. Submissions close 4 September 2022. To find out more about the project and have your say, please visit our project page and fill out an online survey at the Arcode the



Contact us Connect with us 9083 8000 f whatsomwaverley info@waverley.nsw.gov.au 😢 waverley.council



NSW 2022

You can also provide feedback in person at the following times and loc **Charing Cross Precinct Meeting** Wednesday 10 August, 7pm - 8pm (online meeting - registration essential by emailing charingcrossprecinct@gmail.com)

Have Your Say Day in the Playground! Saturday 13 August, 9am – 12pm Waverley Park Play Space

Online information session Wednesday 17 August, 12pm – 1pm (online registration essential, link available on the have your say page)

Have Your Say Day in the Playground! Sunday 21, 9am - 12pm Waverley Park Play Space

We look forward to hearing your feedback!

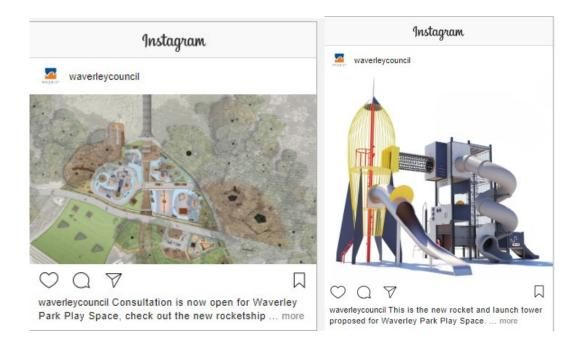
Carl Nugent Service Manager Open Space and Recreation Waverley Council openspaceplanning@waverley.nsw.gov.au





Appendix B – social media posts





Appendix C – enews



Waverley Park Play Space open for feedback

A new rocketship and launch control climbing tower, two embankment slides, swings, spinners, a see-saw with accessible and inclusive options, toddler, adventure, music and small water play areas, accessible BBQ and picnic tables and an intergenerational fitness area. It's got it all! Let us know what you think!



Waverley Park Play Space open for round 2 consultation

Thank you for participating in the consultation for the Waverley Park Plan of Management at the end of 2021, we have used the feedback you provided to create a concept design for the play space and picnic area.

The concept design includes:

- New rocketship and launch control play tower
 Accessible and inclusive play options throughout the entire concept design
 Active play areas (swings, spinners and see-saw)
 Toddier play area (combination play unit, rockers, picnic setting and seating)
 Nature / adventure and sensory play areas (rope climbing, balancing, water play and musical equipment)
 Two x embankment slides (one large and once accessible)
 Accessible picnic area with tables, BBQ and bubbler
 Accessible intergenerational fitness area (aimed at seniors health and wellbeing)
- Consultation is open until 4 September 2022. There are lots of ways to get involved including

Filling the in survey or attending on of the in-person opportunities below

- Have Your Say Day in the Playground! Saturday 13 August, 9am 12pm at Waverley Park Play Space
 Online information session Wednesday 17 August, 12pm 1pm (online registration essential, link available on the have your say page)
 Have Your Say Day in the Playground! Sunday 21, 9am 12pm at Waverley Park Play Space
- We look forward to hearing your feedback!

Open spaces team.



PROJECTS OPEN FOR COMMUNITY INPUT

- We are changing the guidelines Development Applications are assessed against provide feedback on the updated <u>Waverley Development Control</u> <u>Plan</u> by 19 September.
- <u>Public notice</u>: Proposal by Council to grant three Licences to Transdev John Holland Buses (NSW) Pty Ltd for access to a toilet facility and meal room for use of bus drivers and supervisors by transport operator staff. Submissions open until 2 September.
- We are inviting the community to have its say about our new <u>draft Inter-War</u> <u>Flat Building Design Guidelines</u> to help protect, maintain and modify our wonderful Inter-War residential flat building heritage. Open until 19 September.
- After consulting the community on the draft Waverley Park PoM at the end of 2021 we have used the feedback to create a concept design for <u>Waverley</u> <u>Park play space</u> and picnic area. Provide feedback by 4 September.
- Applications for the next round of <u>Waverley Artist Studios</u> close on Sunday 25 September 2022 for the studio residency period of 1 March 2023 - 28 February 2024. Apply today!

Appendix F – posters

Panels installed around Waverley Park



